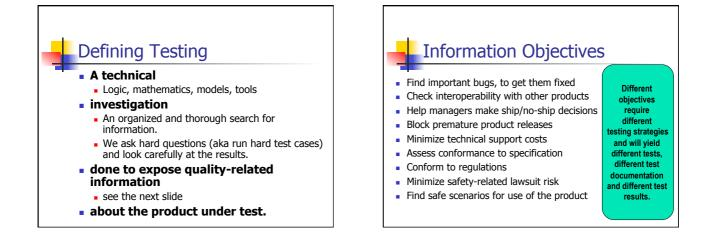
### CSE 4313 Software Engineering: Testing

Vassilios Tzerpos bil@cse.yorku.ca

### What is testing?

A technical investigation done to expose quality-related information about the product under test



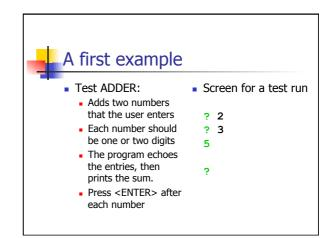
# Our goal Learn testing techniques and the situations in which they apply Practice with real testing tools and frameworks Learn how to produce quality problem reports Study special issues for object-oriented systems Understand the importance of systematic testing

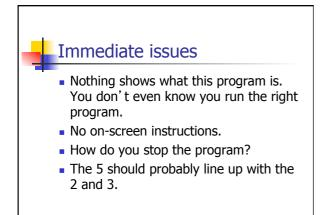
## Tools - Eclipse

- IDE for Java development
- Works seamlessly with Junit for unit testing
- Open source Download from www.eclipse.org
- In the lab, do: eclipse
- Try it with your own Java code

### Tools - Junit

- A framework for automated unit testing of Java code
- Written by Erich Gamma (of Design Patterns fame) and Kent Beck (creator of XP methodology)
- Uses Java 5 features such as annotations and static imports
- Download from <u>www.junit.org</u>





A first set of test cases	
99 + 99	-99 + -99
99 + 56	56 + 99
99 + -14	-14 + 99
38 + -99	-99 + 38
-99 + -43	-43 + -99
9 + 9	0 + 0
0 + 23	-23 + 0

### Choosing test cases

- Not all test cases are significant.
- Impossible to test everything (this simple program has 39,601 possible different test cases).
- If you expect the same result from two tests, they belong to the same class. Use only one of them.
- When you choose representatives of a class for testing, pick the ones most likely to fail.

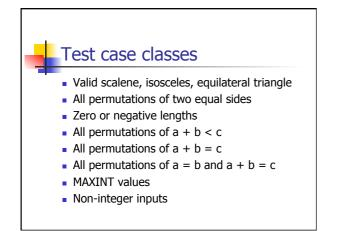
## Further test cases

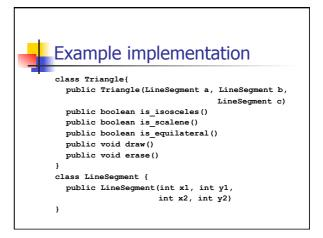
100 + 100 <Enter> + <Enter> 123456 + 0 1.2 + 5 A + b <CTRL-C> + <CTRL-D> <F1> + <Esc>

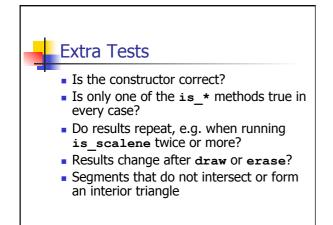


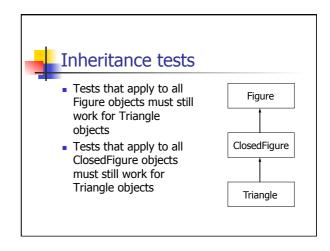
- Storage for the two inputs or the sum
   127 or 128 can be an important boundary case
- Test cases with extra whitespace
- Test cases involving <Backspace>
- The order of the test cases might matter
  - E.g. <Enter> + <Enter>

An object-oriented example
Input: Three integers, a, b, c, the lengths of the side of a triangle
Output: Scalene, isosceles, equilateral, invalid









### **Testing limits**

- Dijkstra: "Program Testing can be used to show the presence of defects, but never their absence".
- It is impossible to fully test a software system in a reasonable amount of time or money
- "When is testing complete? When you run out of time or money."

### Complete testing

- What do we mean by "complete testing"?
  Complete "coverage": Tested every line/path?

  - Testers not finding new bugs?
  - Test plan complete?
- Complete testing must mean that, at the end of testing, you know there are no remaining unknown bugs.
- After all, if there are more bugs, you can find them if you do more testing. So testing couldn't yet be "complete."





The infinite set of tests

 There are enormous numbers of possible tests. To test everything, you would have to:

### Testers live and breathe tradeoffs

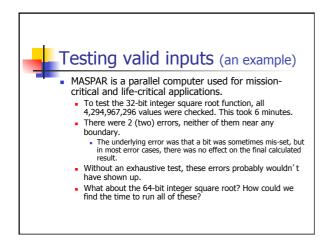
- The time needed for test-related tasks is infinitely larger than the time available.
- Example: Time you spend on
  - Analyzing, troubleshooting, and effectively describing a failure
- Is time no longer available for
  - Designing tests Executing tests
    - Documenting tests Automating tests

Training other staff

Reviews, inspections

### Test every possible input to every variable. Test every possible combination of inputs to every combination of variables. Test every possible sequence through the program.

- Test every hardware / software configuration, including configurations of servers not under your control.
- Test every way in which any user might try to use the program.

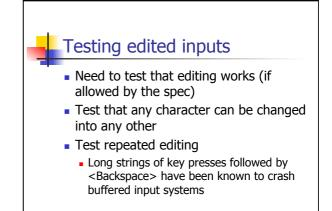


### Testing valid inputs

- There were 39,601 possible valid inputs in ADDER
- In the Triangle example, assuming only integers from 1 to 10, there are 10<sup>4</sup> possibilities for a segment, and 10<sup>12</sup> for a triangle. Testing 1000 cases per second, you would need 317 years!

### Testing invalid inputs

- The error handling aspect of the system must also be triggered with invalid inputs
- Anything you can enter with a keyboard must be tried. Letters, control characters, combinations of these, question marks, too long strings etc...



### Testing input timing variations

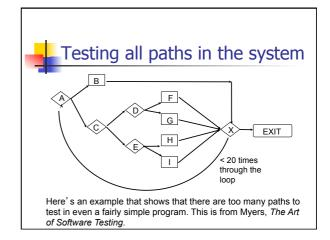
- Try entering the data very quickly, or very slowly.
- Do not wait for the prompt to appear
- Enter data before, after, and during the processing of some other event, or just as the time-out interval for this data item is about to expire.
- Race conditions between events often leads to bugs that are hard to reproduce

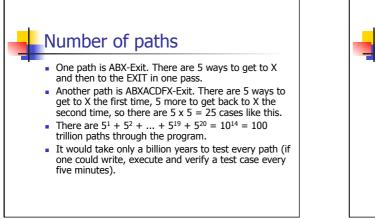
### Combination testing

- Example 1: a program crashed when attempting to print preview a high resolution (back then, 600x600 dpi) output on a high resolution screen. The option selections for printer resolution and screen resolution were interacting.
- Example 2: American Airlines couldn't print tickets if a string concatenating the fares associated with all segments was too long.
- Example 3: Memory leak in WordStar if text was marked Bold/Italic (rather than Italic/Bold)

# What if you don't test all possible inputs?

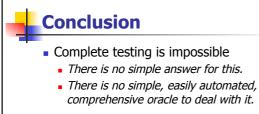
- Based on the test cases chosen, an implementation that passes all tests but fails on a missed test case can be created.
- If it can be done on purpose, it can be done accidentally too.
  - A word processor had trouble with large files that were fragmented on the disk (would suddenly lose whole paragraphs)





# Further difficulties for testers

- Testing cannot verify requirements. Incorrect or incomplete requirements may lead to spurious tests
- Bugs in test design or test drivers are equally hard to find
- Expected output for certain test cases might be hard to determine



 Therefore testers live and breathe tradeoffs.