EECS 3221.3 Operating System Fundamentals

No. 10

Virtual Memory

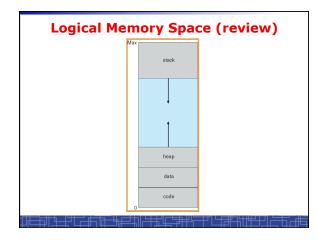
Prof. Hui Jiang Department of Electrical Engineering and Computer Science, York University


Background

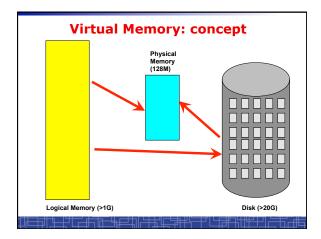
- Memory-management methods normally requires the entire process to be in memory before the process can execute.
- Better not to load the whole process in memory for execution:
- Programs often have code to handle unusual error conditions.
- Arrays, lists, and tables are often allocated more memory than they actually need.
- Certain options and features of a program may be used rarely.
- Even all codes are needed, they may not all be needed at the same time.
- Our goal: partially load a process.

┶┶┶┼╧┼╌╧

- No longer be constrained by the amount of physical memory.
- Each process takes less memory → CPU utilization and throughput up.
- Less I/O to load program \rightarrow run faster.









Virtual Memory

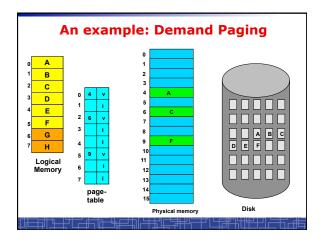
- · Virtual memory can be implemented via:
 - Demand paging
 - Demand segmentation
 - · Hard since segments have variable size

╣╫╙╌┼╗┧┑╚╌╫┸╤┰╢┍╪┹╢└╤╊┶╠═┶╖╽┍╘╫┱┦╢╋┱┶╢

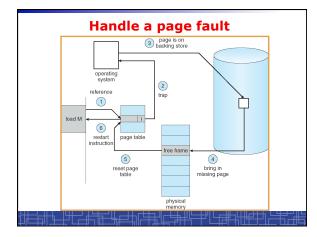
Demand Paging(1)

- Demand paging:
 - A paging system with a lazy page swapper.
 - A lazy swapper: never swap a page into memory unless the page will be used.
- In demand paging:

 - When a process is executed,
 The pager guess which pages are needed. (optional)
 - The pager brings only these necessary pages into memory. (optional) _
 - When referring a page not in a memory, the pager bring it in as needed and possibly replace an old page when no more free space.
- Hardware support: to distinguish those pages in memory and those pages in disk. - Use valid-invalid bit.









Handle a Page Fault

The interrupt handler program to handle page fault in virtual memory:

- Check an internal table to see if the reference was a valid or invalid memory access.
- If invalid, terminate the process; If valid, this page is on disk. Need page it into memory.
- Find a free frame from the free-frame list. (if no free frame, need replace an old page)
- Schedule a disk operation to read the desired page into the newly allocated frame.
- When the disk read is complete, modify the internal table and page table to set the bit as valid to indicate this page is now in memory.
- Restart the instruction that was interrupted. The process can now access the page as though it had always been in memory

╤┙└╘┲╝╌┟╓┓

<u>┶┰╾╪╝┖╤╫╠╪</u>╤╓╤<u></u>╪╬ċ

Handle a Page Fault (more details)

- · Trap to the OS
- Save the user registers and process status.
- Determine the interrupt was a page fault.
- Determine the location of the page on the disk.Find a free frame from the free-frame list.
- If no free frame, page replacement.Issue a read from the disk to the free frame:
- Wait in a queue for the disk until serviced.Wait for the disk seek and latency time.
 - Begin the transfer of the page to the free frame.
- While waiting, allocate the CPU to other process.
- Interrupt from the disk (I/O completed).
- Save the registers and process state for other running process.
- Determine the interrupt was from the disk.

Handle a Page Fault (more details) (cont'd)

- ...
- Correct the page table and other tables to show the desired page is now in memory.
- Wake up the original waiting process.
- · Wait for the CPU to be allocated to this process again.
- · Restore the user registers and process state and new page table.

<u>╣╹<u>┡</u>╾<u>┞</u>╝┟╱╤╋╤╋╗╔╌╋<u>╦┙</u>╔╴╤╋╃╠═╤╝╟┕┲╋╝╬╫╋╤┯┚</u>

• Resume the interrupted instruction.

Pure Demand Paging vs. Pre-paging

• Pure Demand Paging:

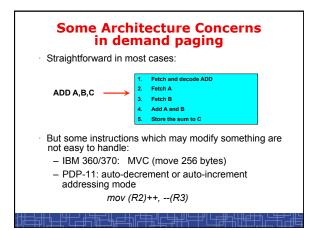
- Never bring a page into memory until it is referred.
- Start executing a process with no pages in memory
- OS set instruction pointer to the first instruction
- Once run, it causes a page fault to load the first page
- Faulting as necessary until every page is in memory

Pre-paging:

- To prevent high page-fault rate at the beginning.

╷┶╫╧┑╠╴╢┍╡┚╢┍╪╪╢┍╪╪╪╢╴

- Try to bring more pages at once based on prediction.



Performance of Demand Paging

- To service a page fault is very time-consuming:
 - Service the page-fault interrupt.
 - Read in the page.Restart the process.
- Effective access time for a demand-paged system:

Effective Access Time = (1-p) * ma + p * page fault time

One example: memory access 100 nanosecond
 page fault 25 millisecond

╢┶┿╢┍╪╬╢┍╪╬╢┍╪╬╢┍╪

- Effective Access Time = 100 + 24,999,900 * p
- If p=1/1000, EAT = 25 microsecond (slow down a factor of 250) If requiring only 10% slow down, p<4/10,000,000 (one out of 2.5 million)
- How to achieve low page fault rate??

Handling Swap Space on Disk

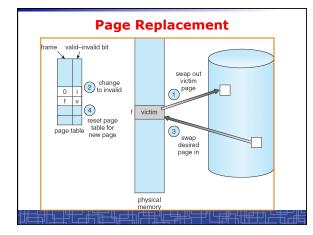
- For fast speed:
 - Use swap space, not file system.
 - Swap space: in larger blocks, no file lookup and indirect allocation.
 - Copying an entire file image into swap space at process startup and then perform demand paging from the swap space.
 - Or first load pages from file system, then write to swap space.

Page Replacement(1)

- In demand paging, when increasing multiprogramming level, it is possible to run out of all free frames.
- How about if a page fault occurs when no free frame is available?
 - Stop the process.
 - Swap out another process to free some frames.
 - Page replacement:
 - Replacing in page level.

Page Replacement(2)

- If no frame is free, find one frame that is not currently being used and free it.
 - Write the page into swap space and change pagetable to indicate that this page is no longer in memory.
 - Use the freed frame to hold the page for which the process faulted.
- Use a page-replacement algorithm to select a victim frame.
- In this case, two disk accesses are required (one write one read).





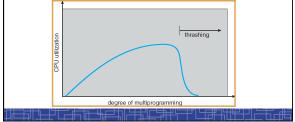
Page Replacement(3)

• Use a modify bit (dirty bit) to reduce overhead:

- Each frame has a modify bit associated in hardware.
- Any write in page will set this bit by hardware.
- In page replacement, if the bit is not set, no need to write back to disk.
- For read-only pages, always no need to write back.
- With page replacement, we can run a large program in a small memory.
- · Two important issues:
 - Page-replacement algorithm: how to select the frame to be replaced?
 - Frame-allocation algorithm: how many frames to allocate to each process?

Thrashing

- Thrashing: a process is spending a significant time in paging.
- Thrashing results in severe performance problem. The process is spending more time in paging than executing.
 Cause of thrashing:
- Cause of thrashing.
 - The process is not allocated enough frames to hold all the pages currently in active use.



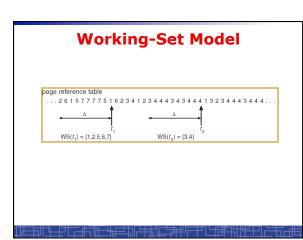
Locality Model of Programs

- A locality is a set of pages that are currently in an active use by process.
- A process moves from locality to locality.
- A program is generally composed of several different localities.
- The localities are defined by the program structure and its data structures.
- Locality model is the basic principle for caching as well as demand paging.
 - We only need a small number of frames to hold all pages in the current locality in order to avoid further page faults.

Working-set Model

- The model define a working-set window, say Δ page references, e.g., 10,000 page references.
- The set of all referenced pages in the most recent Δ page references is the working set.
- How to choose the window ?
 - if Δ too small will not encompass entire locality.
 - $-\,$ if Δ too large will encompass several localities.
 - If $\Delta = \infty$ will encompass entire program.
- If WSS_i = working-set size of process P_i
 - → D = WSS_i: total demand frames
- if D > m (m: total available frames) → Thrashing.
- Policy:
 - CPU monitors working sets of all processes and allocate enough frames for the current working set.

 - if D > m, then suspend one of the processes.

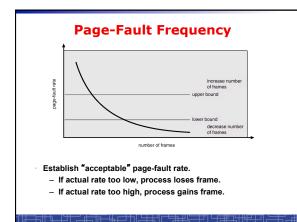


Keeping Track of the Working Set

Approximate with interval timer + a reference bit.

Example: A = 10,000 references

- Timer interrupts after every 5000 references.
- Keep in memory 2 bits for each page.
- Whenever a timer interrupts, copy and sets the values of all reference bits to 0.
- If one of the bits in memory = 1 page in working set.
- The cost to service these frequent interrupts is high.





- Page size: in powers of 2 (2**12 2*22)
 - Small page size → large page-table.
 - Small page size \rightarrow less internal fragmentation.
 - Small page size → more I/O overhead in paging.
 - Small page size → more page-faults.
 - Small page size → less I/O amount (better resolution) and less total allocated memory.
 - A historical trend is toward larger page sizes.

Other Considerations in demand-paging

- Program structure: a careful selection of data structure and programming structure
 - To increase locality and hence lower the page-fault rate.
 - To reduce total number of memory access.
- To reduce total number of pages touched.
- · Also compiler and loader can improve.
- Example: Array A[1024] [1024] of integer
- Each row is stored in one page
- for j = 1 to 1024 do
 for i = 1 to 1024 do
 A[i][j] = 0;
 faults Program 1
- 1024 x 1024 page faults
- for i = 1 to 1024 do for j = 1 to 1024 do A[i][j] = 0; – Program 2

1024 page faults