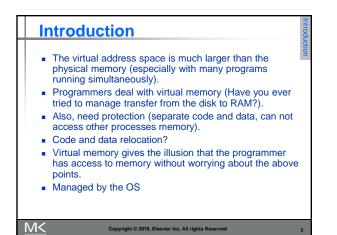
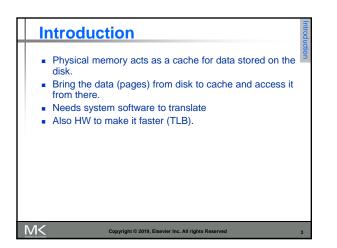
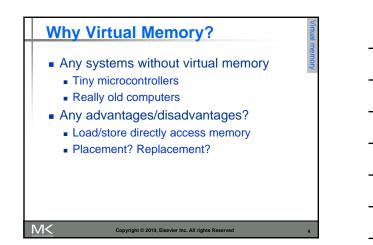
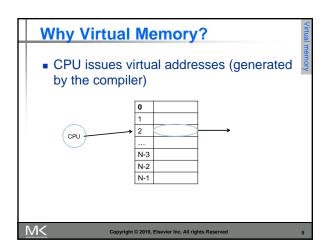
	Computer Architecture A Quantitative Approach, Sixth Edition
	Chapter 2
	Virtual memory
M<	Copyright © 2019, Elsevier Inc. All rights Reserved 1



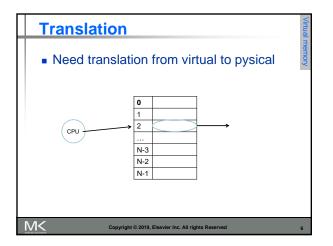




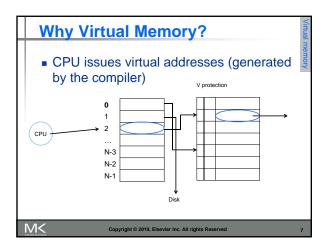




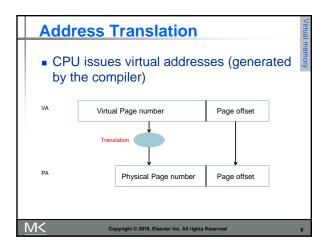




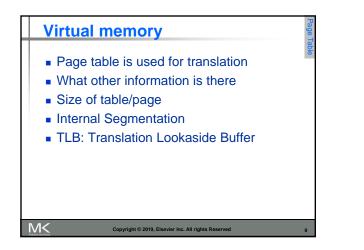








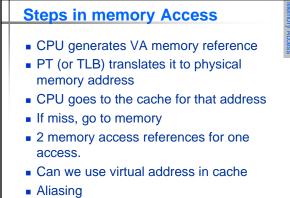





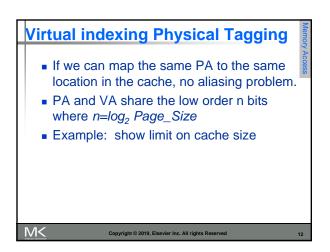


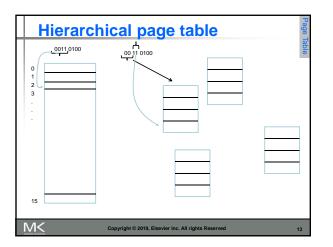




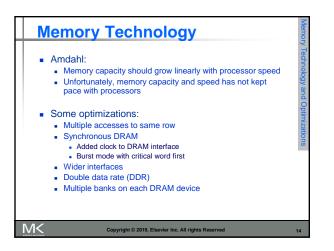












		1.1.1	Best case access time (no precharge)			Precharge needed
Production year	Chip size	DRAM type	RAS time (ns)	CAS time (ns)	Total (ns)	Total (ns)
2000	256M bit	DDR1	21	21	42	63
2002	512M bit	DDR1	15	15	30	45
2004	1G bit	DDR2	15	15	30	45
2006	2G bit	DDR2	10	10	20	30
2010	4G bit	DDR3	13	13	26	39
2016	8G bit	DDR4	13	13	26	39



Standard	I/O clock rate	M transfers/s	DRAM name	MiB/s/DIMM	DIMM name
DDRI	133	266	DDR266	2128	PC2100
DDRI	150	300	DDR300	2400	PC2400
DDRI	200	400	DDR400	3200	PC3200
DDR2	266	533	DDR2-533	4264	PC4300
DDR2	333	667	DDR2-667	5336	PC5300
DDR2	400	800	DDR2-800	6400	PC6400
DDR3	533	1066	DDR3-1066	8528	PC8500
DDR3	666	1333	DDR3-1333	10,664	PC10700
DDR3	800	1600	DDR3-1600	12,800	PC12800
DDR4	1333	2666	DDR4-2666	21,300	PC21300



